

### Dear parents

We wish you a very happy and fruitful time with your children. Summer vacation is the most awaited time for the students as they want to play, enjoy and relish with their friends, neighbours and relatives. This is a time for them to stay away from the mundane schedule of daily life. They want to enjoy it in leaps and bounds. But we request you to keep their energy channelised. You should be a part of their enjoyment but time and again a check is required. Now it's your responsibility to make them stay connected with their studies along with fun and frolic L encourage them to do their homework in a neat and tidy manner.

### Here are some of the suggested activities that you can do as a family:

1. Prepare a well-being plan for self.

2. Stick to routines or starting new ones.

3. Get up and go to sleep at regular times.

4. Help them explore new hobbies and interest.

5. Do karaoke, read, solve puzzles, play board games, etc.

6. Keep a gratitude journal. Writing down three things you are grateful for every day. Congratulate yourself and others on having a "MEGA DAY".

7. Take out time for Reading, Music, Dance, Singing, and Laughing.

8. Set Challenges- Encourage each other to take up new activities and complete them.

9. Be Creative with Space- Find a corner in the house and allow yourself and your children to decorate it.

10. Involve your children in household activities also.

11 Learn foreign languages through online courses available.

12. Take them for outing to place of their interest & let them explore the world.

13. Communicate with your children and let them know you fully.

As parents you are requested to keep a watchful eye on your children and stop them from engaging in :

1. Excessive use of mobile phones.





- 2. Playing online games
- 3. Spending a lot of time alone away from family members.

We're doing our homework to make sure we're prepared. - Gary Gait

**Thomas A. Edison says "**Genius is one percent inspiration and ninetynine percent perspiration. As a result, a genius is often a talented person who has simply done all of his homework."

### General Instructions:

- 1. Do your Homework in a separate 3 in 1 notebook (classes 1 and 2) & cover it properly.
- Do your Homework in separate 10 rs/- notebooks subject wise (classes 3 to 12) & cover it properly.
- 3. Mention your details on your holiday's homework.
- 4. Start your homework from very beginning of holidays to avoid stress and ensure high quality work as it has been assigned.
- 5. Dedicate a specific time each day on your homework.
- 6. Choose a dedicated area that is free from distraction to focus on your work.
- 7. Present your homework in a neat and logical manner.
- 8. Use clear handwriting, proper formatting and consistent spacing.

<u>Note:</u>

> The best holiday homework of each class will be awarded.

> It is a part of internal assessment for the final examination.

WARM REGARDS

PRINCIPAL

### **ENGLISH**

- 1. **ENGLISH READER -** CH- 1 TO 5 Learn and do written practice of new words, question answers, back exercise
- 2. Do worksheet -1,2,3,4
- 3. Learn poem- little pussy (Pg-15)
- 4. Activity
  - Make three-three flash cards of ar, ai, ou sound words.

### HINDI

 भाषा माधुरी - पाठ - 1 से 5 का पाठन अभ्यास करो व पाठ - 1 से 5 के प्रश्न उतर व कठिन शब्द याद करें ।

- 2. Do worksheet- 5,6,7,8
- 3. <u>गतिविधि</u>-

### <u>कविता गायन का समय</u>

" किसी भी विषय पर एक <mark>कविता याद करें</mark> और कविता से संबंधित कठपुतलियाँ बनाएं। ग्रीष्म अवकाश के बाद हिंदी कविता सुनाने की प्रतियोगिता होगी (तिथि की घोषणा बाद में की जाएगी)।

### MATHS

1. Write and learn tables 2 to 12. (5 times)

2. Do worksheet- 9,10,11,12

### Activity

- **1. Note down temperature of one week and arrange it in ascending and descending order.**
- 2. Note down height of your family members in centimetres and arrange it in ascending and descending order.

(Do this work in scrap book)

### **EVS**

- 1. Write and learn Q/Ans. of Ch-1,2,
- 2. Learn book exercise of ch-1,2,3
- 3. Do worksheet- 13,14,15,16

#### 4. **PROJECT**

- **1.** Prepare any one creative and unique stick puppet of the given topic according to your roll number.
- **Roll no. (1-6) (Hut)**
- Roll no. (6-12) (Bungalow)
- Roll no. (13-18) (Building)
- Roll no. (19-24) (Tent)
- Roll no. (25-30) (Caravan)
- Roll no. (31-36) (Houseboat)
- Roll no. (37-42) (Igloo)
  - **2.** Paste 5-5 pictures of junk food and healthy food in scrap book.

### **MORAL EDUCATION**

Read ch-1 to 5

### G.K.

Learn assignment -1 to 4

### DRAWING

1 Step by step: Complete pg- 39,40

### 2 Project work

Father's Day is observed on the third Sunday of June. It honours all fathers, grandfathers and father figure for their contribution. So, on this Father's Day

a. **Prepare any one greeting card.** 

**b.** Write your own little message on the card.

c. Gift this to your father on Father's Day.

Get a picture clicked with dad and send to your class teacher.

## JP DAV PUBLIC SCHOOL, GARHI JHANJHARA ROAD ( GANAUR)

## SUMMER HOLID&ÝS HOMEWORK

# CLASS – II WORKSHEETS SESSION – 2024-25

### JP DAV PUBLIC SCHOOL, GANAUR

### CLASS-II (2024-25)

NAME: \_\_\_\_

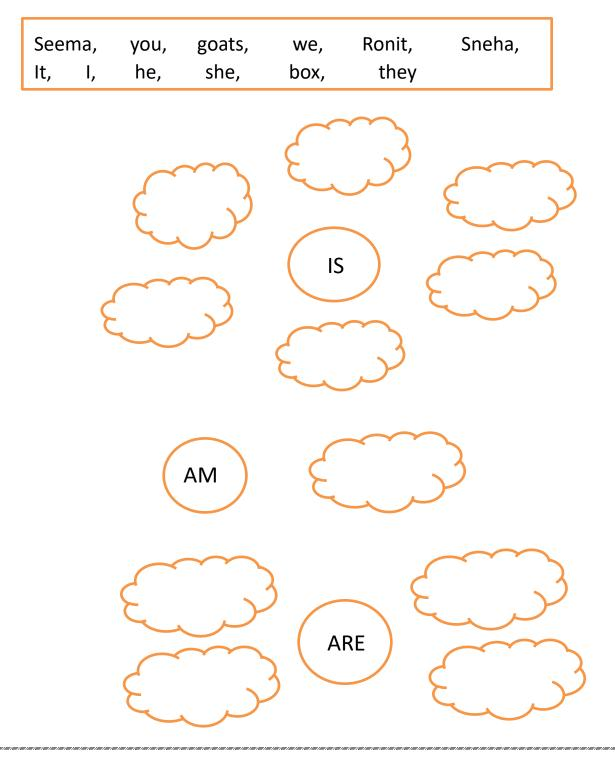
ENGLISH WORKSHEET

**CLASS-II** 

WORKSHEET-1

### USE OF IS, AM, ARE

Fill in the blanks using words from the box:



#### A. Comprehension Passage

Jenny has a pet. It is a rabbit. Jenny calls her rabbit Bunny. Bunny has black and brown fur. He is one year old. Jenny likes her rabbit very much because he is soft and cute. Jenny plays with her pet every day. Bunny's favourite food is carrot.

Read the above passage carefully and answer the following questions.

1. Who is Jenny's pet?

Ans.\_\_\_\_\_

2. What is the name of Jenny's pet?

Ans. \_\_\_\_\_

3. How old is Bunny?

Ans.\_\_\_\_\_

4. What is the colour of Bunny's fur?

Ans.\_\_\_\_\_

5. What is Bunny's favourite food?

Ans.\_\_\_\_\_

### **B.** Comprehension Passage

It is Sunday. The animals are meeting today. Mr. Lion is the king of the jungle. He is sitting on his throne. He is smiling at everyone. All the animals are standing in front of him and looking at him. Sunday is a funday. All wants to enjoy it with each other.

Read the above passage carefully and answer the following questions:-

#### 1. Tick the correct answer:

a. Throne means \_\_\_\_\_\_. (Chair of king/ Dirty Stone)

b. The lion is \_\_\_\_\_\_ of the jungle. (King/ Don)

2. Write two action words from the passage.

a.\_\_\_\_\_b. \_\_\_\_\_

**3. Write opposite** :- a. Back - \_\_\_\_\_

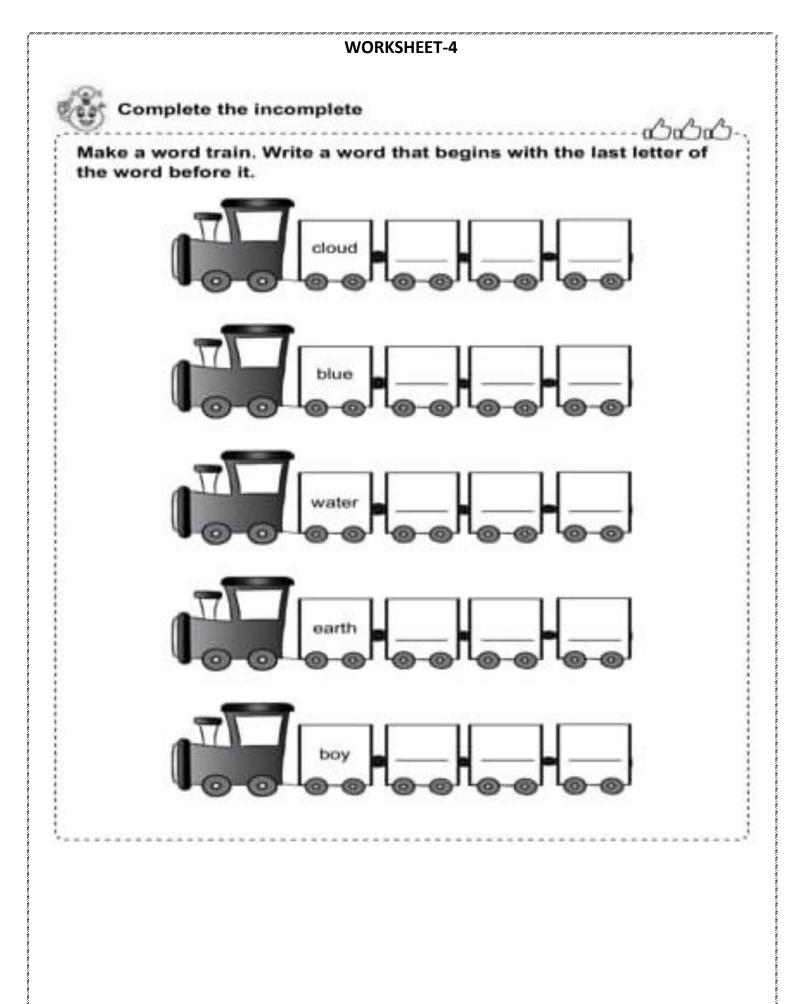
4. Write rhyming word:- a. Sunday - \_\_\_\_\_

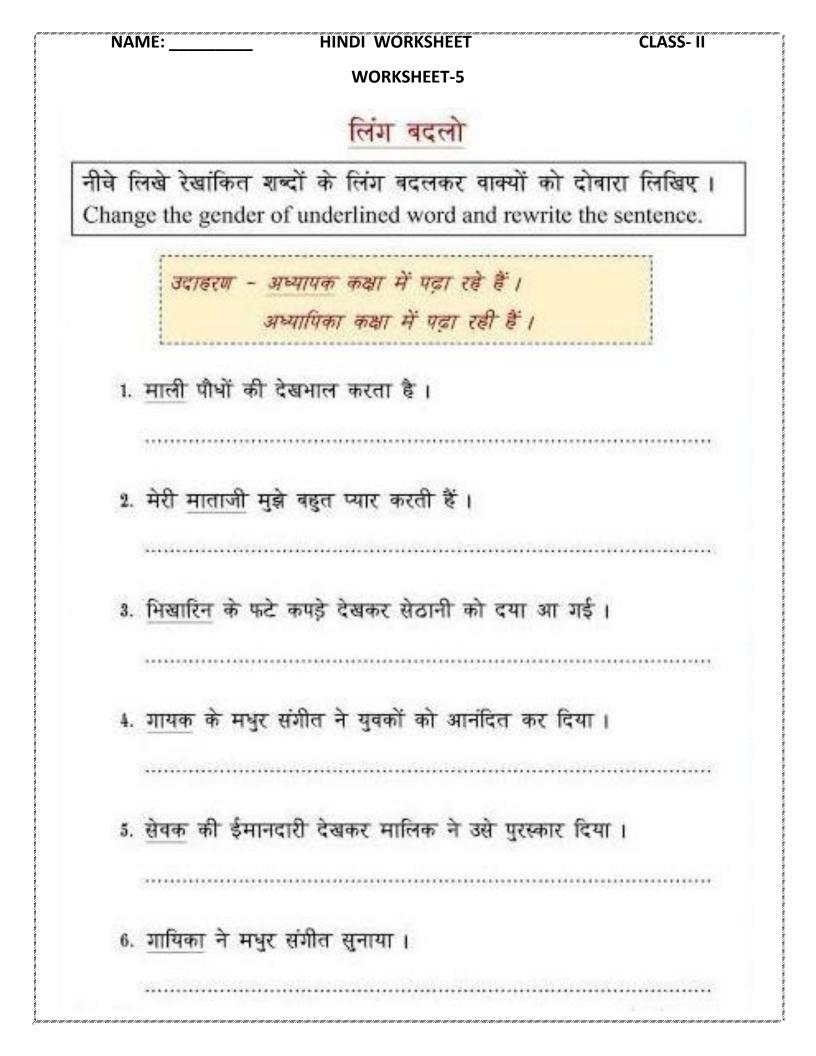
### GENDER

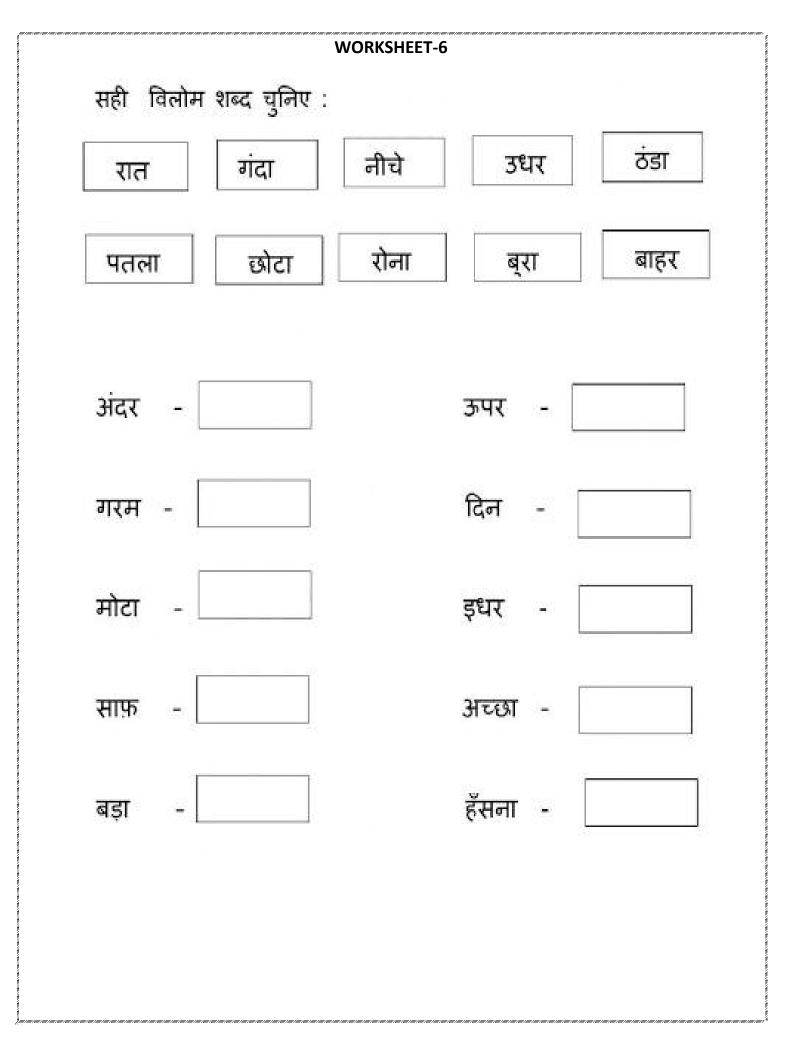
### Fill in the feminine gender of these words. Choose from the words in the box.

Daughter	Madam	Mother	Wife
Niece	Aunt	Hen	Cow
Woman	Sister	Lioness	Bitch
Girl	Queen	Actress	She

Masculine	Feminine	Masculine	Feminine
Воу		Dog	
King		Lion	
Не		Brother	
Son		Man	
Husband		Bull	
Sir		Cock	
Father		Uncle	
Actor		Nephew	







### गद्यांश पढ़कर सही विकल्प चुनो :-

बुधवार को सोहन का जन्मदिन है । वह अपने इस जन्मदिन पर सात साल का हो जाएगा। वह दूसरी कक्षा में पढ़ता है। वह हर साल अपना जन्मदिन धूमधाम से मनाता है । वह अपने जन्मदिन पर घर को गुब्बारों और फूलों से सजाता है । वह शाम को केक काटता है। सब उसे जन्मदिन की बधाई के साथ सुंदर – सुंदर उपहार देते हैं । वह उस दिन बहुत खुश होता है।

```
प्रश्न (1) सोहन का जन्मदिन कब है ?
```

(1) सोमवार
(2) बुधवार
(3) मंगलवार
(4) शनिवार
प्रश्न (2) सोहन अपने इस जन्मदिन पर कितने साल का हो जाएगा ?
(1) सात
(2) चार
(3) आठ
(4) दस
प्रश्न (3) सोहन कौन -सी कक्षा में पढता है ?
(1) तीसरी
(2) दूसरी
(3) चौथी
(4) पाँचवीं
प्रश्न (4) सोहन अपने जन्मदिन पर घर को किससे सजाता है ?
(1) कागज़ों से
(2) मोतियों से
(3) तिनकों से
(4) गुब्बारों और फूलों से
प्रश्न (5) विपरीत शब्द :- रात
(1) सुबह
(2) शाम
(3) दिन
(4) कल

ि (Num	
बच्चा	बच्चे (आ>ए)
लड़का	
बेटा	
पंखा	
कपड़ा	
पौधा	
तारा	
तोता	
पत्ता	
ताला	
घोड़ा	
डन संज्ञा शब्दों के अंत में 'आ' र	मात्रा 'ए' मात्रा में बदल जाएगी।

NAME:	

MATHS WORKSHEET

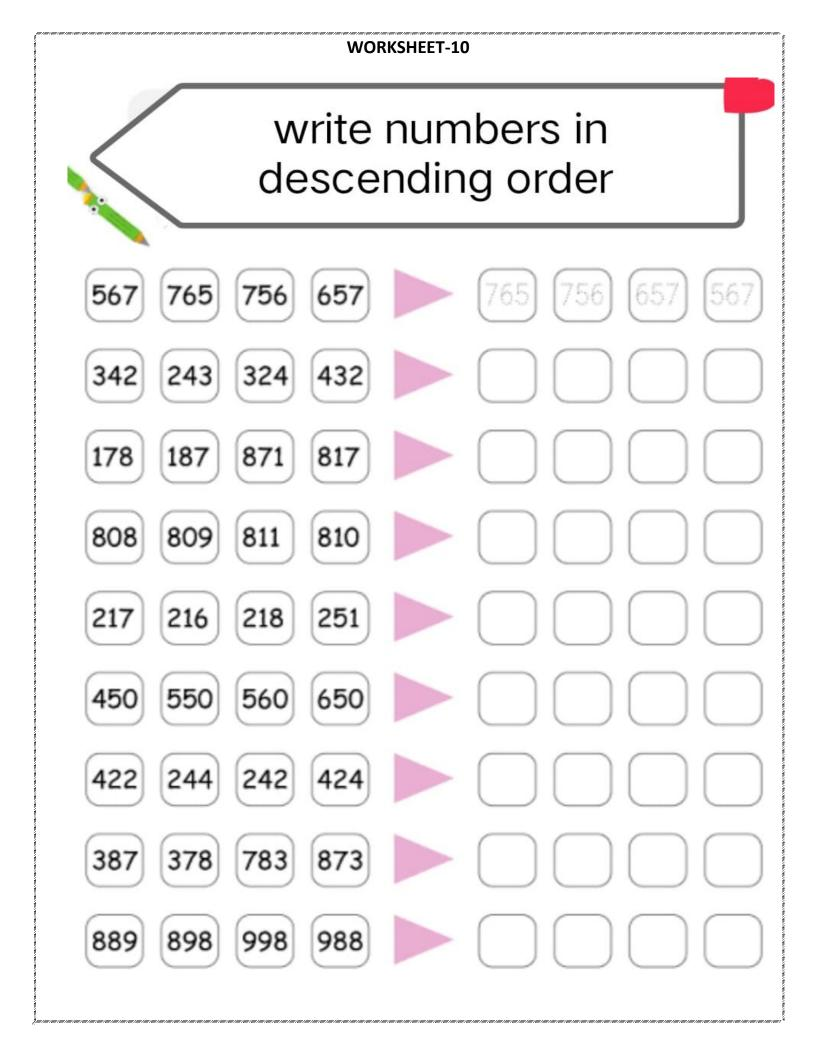
CLASS- II

WORKSHEET-9



Directions: following the example, write the expanded form of the following numbers.

114	100 + 10 + 4
526	
243	
818	
118	
583	
387	
192	
185	



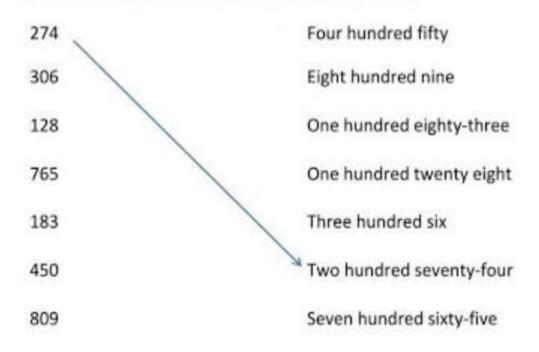
### Reading and Writing 3-digit numbers

-Wie

Name: 1. Write these numbers in figures. There is one example.

three hundred sixty-seven	367
four hundred twelve	
eight hundred seventy-five	
one hundred fifty-eight	
seven hundred sixteen	
five hundred one	

2. Match these numbers to the correct answers.



Name	2/2
write numbers	
figures	
three hundred sixty-seven	367
four hundred twelve	
eight hundred seventy-five	
one hundred fifty-eight	
seven hundred sixteen	
five hundred one	
two hundred forty-two	
nine hundred twenty-four	
one hundred seven	
four hundred ninety-eight	
three hundred sixty-two	
six hundred three	

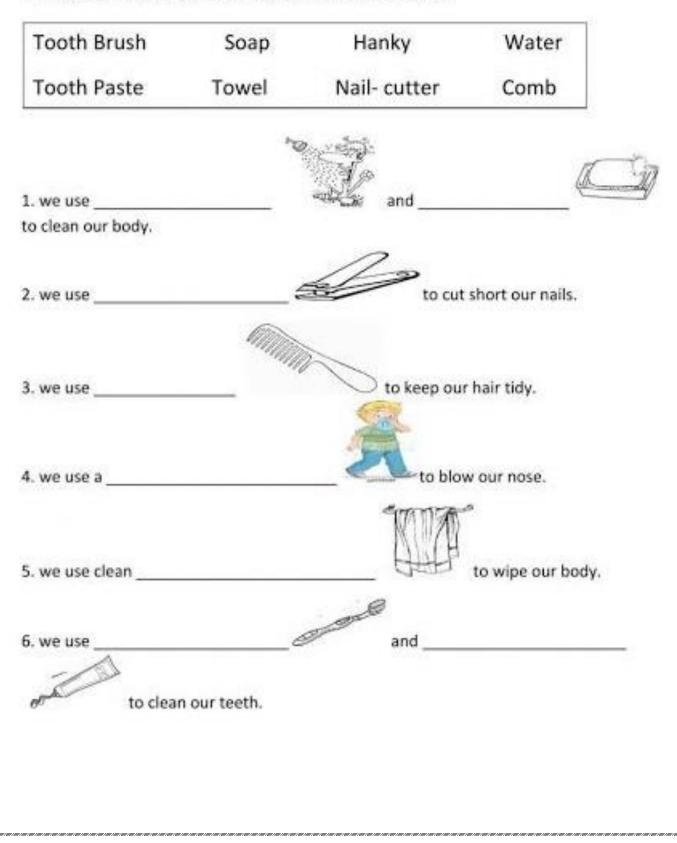
ſ	V	A	Ν	Λ	Ε	:	

#### **EVS WORKSHEET**

#### WORKSHEET-13

#### TOPIC –Keeping Clean

Fill in the blanks with the help of picture clues and help box:



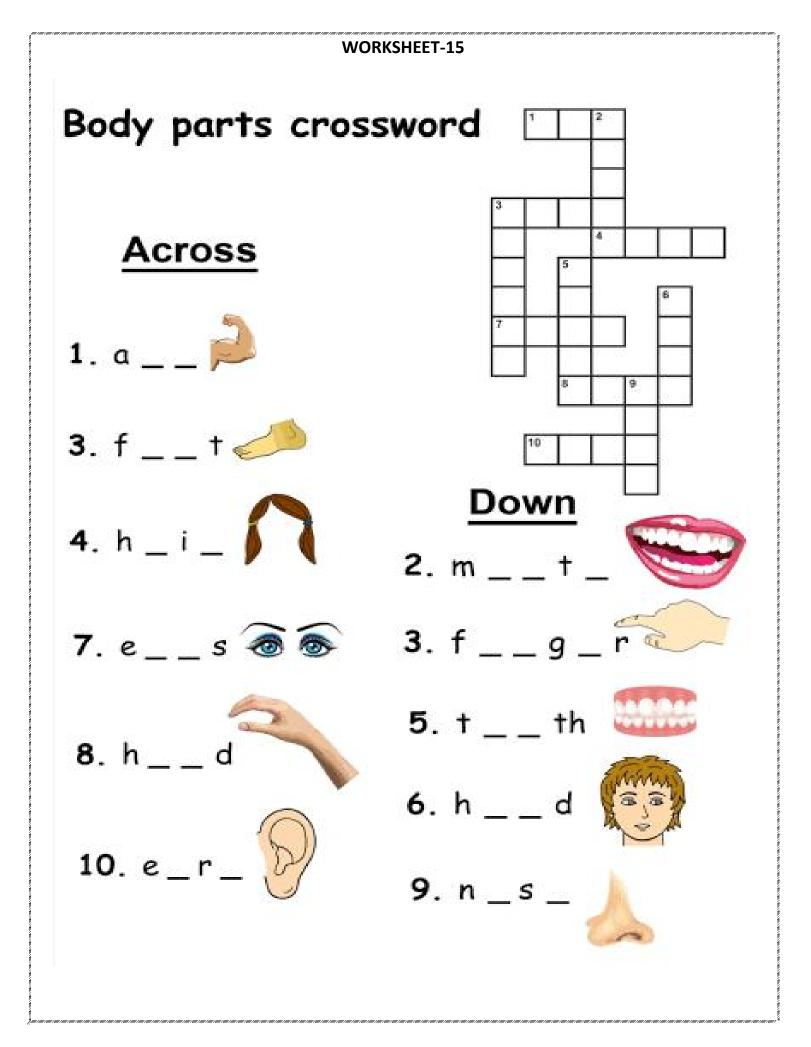
W	/0	RK	SH	EE1	<b>[-14</b>
---	----	----	----	-----	-------------

### I. CLASSIFY THE FOOD IN HEALTHY or UNHEALTHY.

1. Coconuts.	HEALTHY FOOD	UNHEALTHY FOOD
2. Cucumbers.		
3. Pears.		
4. Mangoes.	1	1
5. Potatoes.	2	2.
6. Eggs.	3	3.
7. Onions.		12
8. Carrots.	4	4
9. Lettuce.	5	5
10.Oranges.	6	6
11. Ice cream	7.	7.
12.Soda.	1935-	Average and the second se
13.Candy.		8
14. Potato chips.	9	9
15.Bananas.	10	10
16.Milk.		

#### II. COMPLETE THE SENTENCES WITH HEALTHY OF UNHEALTY

1. Mangoes are	6. Milk is
2. Eggs are	7. Lettuce is
3. Bananas are	8. Soda is
4. Carrots are	9. Candy is
5. Oranges are	10. I cream is
III. PUT THE SENTENCES IN ORDER.	
1. mangoes / healthy / are.	
2. are / eggs / healthy.	
3. Carrots / healthy / are.	
4. Ice cream / unhealthy / is	
5. candy / is / unhealthy	
6. is / lettuce / healthy	



dinner	non-ve	_	<b>health</b> ,	chew
			healthy,	
1. No one	can live with	out		·
2. Food giv	ves us		·	
3. Fresh fo	od is good fo	or our		<u> </u>
4		food is no	t good for our I	nealth.
5. We hav	e	a	at night.	
6. We mus	st		_food properly.	
			ofwatar	
7. We sho	uld drink		Of water.	